

COMPACT EXCAVATORS E17 E17z E19 E20z



A NEW GENERATION...

... of Bobcat 1-2 ton conventional swing models (E17 and E19) - together with the brand-new unique 1.6 ton and 2 ton Zero House Swing models (E17z and E20z) provide superior performance, operator comfort, safety and functional features.

E17z - Zero House Swing (ZHS)

For operators looking for compactness and easy transportability – includes many of the E20z's features.

- 1749 kg operating weight
- Digging depth: 2249 mm
- Overall width: 1360 mm, with possibility to retract to 980 mm
- 2nd speed

E20z - Zero House Swing (ZHS)

For operators looking for compactness without sacrificing operator comfort and performance.

- 2019 kg operating weight with cab
- Digging depth: 2385 / 2565 mm
- Overall width: 1360 mm, with possibility to retract to 980 mm
- Heavy counterweight for unbeatable stability
- Comfort package (optional)
 - comfort and accuracy with selectable auxiliary modes Autoshift travel motors to guarantee better traction and

 - manoeuvrability Higher-class seat
- 2nd auxiliary line circuit (optional)
- Hydraulic clamp (optional)





- ✓ Zero House Swing functionality (even with cab)
- ✓ Stability of best-in-class conventional machine
- ✔ Roomy and comfortable operator environment
- Easy access for daily maintenance and service

Key features:

- Robust and reliable excavator
- Excellent performance both speed and force
- Smooth operation for precise job
- Unparalleled working range
- · Best-in-class stability and visibility
- Unrivalled operator comfort and access to cab
- Advanced electronic control functions with new control panel
- Integrated upper-structure tie-down points

Excavators can be upgraded to any customer requirement with the following options:

- Long dipper stick for superior digging depth and reach
- Long blade for extra stability and easy dustpanability
- Keyless ignition
- Motion alarm
- Seat options, all with retractable seat belt
- Additional lights including LEDs and mirrors
- Object handling certified
- Auxiliary line circuit extension on dipper stick
- Klac and Lehnhoff couplers
- Demolition package

- HD travel hoses guard

- Boom, arm, bucket cylinder covers



E19 - Conventional Tail Swing

For experienced operators focusing on performance and durability.

- 1885 kg operating weight with cab
- Digging depth: 2385 / 2565 mm
- Overall width: 1360 mm, with possibility to retract to 980 mm
- Cab and canopy selection
- Performance package (optional)
 - Additional counterweight for excellent stability
 - High displacement travel motors
- Comfort package (optional)
- Joystick-controlled boom swing and auxiliary for greater comfort and accuracy with selectable auxiliary modes
- Autoshift travel motors to guarantee better traction and manoeuvrability
- Higher-class seat
- 2nd auxiliary line (optional)
- Hydraulic clamp (optional)

E17 - Conventional Tail Swing

This entry level "1.5 ton" excavator – designed for easy transportability – includes many of the E19's features.

- 1711 kg operating weight with canopy
- Digging depth: 2249 mm
- Overall width: 1360 mm, with possibility to retract to 980 mm
- Cab and canopy selection
- 2nd speed (optional)



COMFORT, VISIBILITY AND SAFETY

The E17 / E19 and E20z cabs offer an uncompromised operator environment – which, together with excellent visibility, provides the best possible operator comfort and safety.



Premium features for first-class comfort on any job:

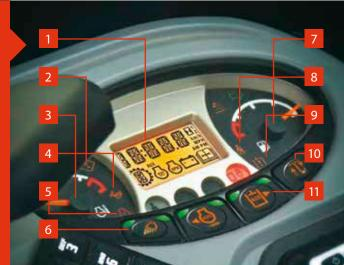
- Unique-in-class joystick control of boom swing and auxiliary hydraulics with 3 selectable auxiliary modes to match any attachments
- Fully adjustable cab heater unit
- Seat options for optimal operator preference
- All parameters checked in one view with new control panel (auto engine shutdown, auto cab lights switch-off, audible alarm in case of malfunction)
- Easy-to-operate gas spring-assisted light and rigid front window
- Keyless ignition for optimal safety
- Battery disonnect switch for storage and to prevent theft
- Automatic slew brake for safe parking and transportation
- LED light set for superior visibility

Display:


- Engine hours, job hours, service codes, voltage, maintenance clock, countdown for glow plugs, RPM
- 2. General warning
- 3. Engine coolant temp
- 4. Two speeds

- 5. Engine warning
- 6. Lights
- 7. Fuel gauge and alarm
- 8. Seat belt
- 9. Hydraulic warning
- 10. Info button Display menu
- 11. Aux hydraulics button -

Thumb aux control (optional)




These machines are built around the operator – providing optimal ergonomics for operators of all sizes. The new cab design features large windows and narrow pillars to maximise all-around visibility.



SMOOTH PERFORMANCE AND COMPACTNESS

Bobcat's unique E17 and E17z / E19 / E20z hydraulic systems make the best possible use of the engine power. Fast cycle times, combined with smooth control of class-leading breakout forces, provide maximum productivity. Boom and dipper stick cylinder cushioning – unique in their class – enhance overall smoothness.



The Zero House Swing (ZHS) concept enhances Zero Tail Swing (ZTS) functionality by further protecting the front upper structure corners turning within the swing circle. ZHS functionality provides 320° of free rotation while working close to any object.

The retractable undercarriage (standard equipment for all 4 models) enables you to enter buildings through the doors. Side-shifted work group provides excellent working visibility. New easy-to-operate durable blade extensions. Left-hand side-mounted offset cylinder to minimise chance of damaging surrounding objects.

Lift more, lift higher

The superior dumping height makes loading trucks easy, while the reach at ground level means you don't need to reposition as often when digging.

With enhanced stability and lifting capacity (E17, E17z), combined with best-in-class proportional auxiliary flow (E19, E20z), the Bobcat excavators offer you the highest versatility in operating a wide range of attachments.



į

QUALITY - RELIABILITY - DURABILITY

Tough materials, tested design

Using highly durable materials makes the Bobcat excavators hard-wearing and robust. The design features are tested under extreme conditions – and the heavy steel gauge tailgate ensures extra durability and peace of mind while working.





Reliability added in every feature:

- Rear tailgates protected by casted counterweights
- Metal covers can be opened or bolted on
- 2-piece blade cylinder hoses
- Wrenchless hydraulic hose technology helps prevent leakage
- Proven boom and dipper stick design
- Top-mounted boom cylinder
- Oversized cylinders for long life
- New paint and surface treatment process
- Reinforced expandable undercarriage to enhance rigidity
- Cylinder covers for heavy applications

MAINTENANCE AND SERVICE

Daily maintenance and service points are conveniently located for easy and immediate access.



Side-by-side coolers for easy cleaning. Diagnostics are easy thanks to display error codes on control panel and service tool connection. With all openable covers the E17, E17z, E19 and E20z provide best-in-class access in their categories to all daily maintenance components and service points.



E17 E19 — SPECIFICATIONS

	E17	E19
WEIGHTS		
Operating weight with bucket (ISO 6016)	1711 kg (canopy)	1885 kg (cab)
Transport mass (without attachment)	1594 kg (canopy)	1768 kg (cab)
Weight for cab with heating	961	kg
Additional weight for internal counterweight	-	50 kg
Ground pressure	29.4 kPa	32.4 kPa
ENGINE		
Make / model	Kubota / D722	2-E4B-BCZ-7
Fuel / Cooling	Diesel /	Liquid
Number of cylinders	3	
Displacement	719 0	:m³
Maximum power @ 2500 rpm (ISO 14396)	10.2	kW
Maximum torque (SAE)	43.5	Nm
PERFORMANCE		
Digging force, standard dipperstick (ISO 6015)	9108 N	10371 N
Digging force, long dipperstick (ISO 6015)	-	9279 N
Digging force, bucket (ISO 6015)	16177 N	20835 N
Drawbar pull	14334 N	19380 N
Travel speed, low range	2.1 km/h (2.7 km/h optional)	2.7 km/h (2.1 km/h optional)
Travel speed, high range	4.3 km/h	4.2 km/h
HYDRAULIC SYSTEM		
Pump type	Triple gear pump	Dual piston pump with gear pump
Pump capacity	32.5 l/min	41.3 l/min
Pump 1 capacity at 2500 RPM	10.0 l/min	11.3 l/min
Pump 2 and 3 capacity at 2500 RPM	11.3 l/min	15 l/min
Auxiliary flow	32.5 l/min	30 l/min
Auxiliary relief	227.0 bar	180.0 bar
SLEW SYSTEM		
Boom swing, left	80	0
Boom swing, right	60	0
Slewrate	8.7 RPM	8.4 RPM
FLUID CAPACITIES		
Cooling system	3.3	I
Engine lubrication plus oil filter	3.3	I
Fuel reservoir	19.0) l
Hydraulic system	17.0	19.0
ENVIRONMENTAL		
Noise level LpA (EU Directive 2006/42/EC)	79 dE	B(A)
Noise level LWA (EU Directive 2000/14/EC)	93 dE	B(A)
Whole body vibration (ISO 2631–1)	0.33 ms ⁻²	0.09 ms ⁻²
Hand-arm vibration (ISO 5349-1)	0.51 ms ⁻²	0.33 ms ⁻²

STANDARD FEATURES

230 mm rubber track
980 mm dozer blade with two 190 mm
blade extensions
Auxiliary quick couplers (E19)
Battery disconnect switch
Control console locks
Cupholders
Double acting auxiliary hydraulics

Engine monitor with auto shutdown

Exposed counterweight with 4 mm steel tailgate
Foldable & ergonomic pedals
Full fuel warning alarm
Grease gun holder
Horn

Hydraulic and travel control lockouts Hydraulic joystick controls Hydraulically retractable undercarriage from 1360 to 980 mm Storage compartment
TOPS/ROPS/FOPS* canopy
Two-speed travel (E19)
Upperstructure four point tie down
Warranty: 24 months or 2000 hours
(whichever occurs first)
Water separator
Work light (boom)

Retractable seat belt

* (1) Tip Over Protective Structure (TOPS) – Meets requirements of ISO 12117, (2) Roll Over Protective Structure (ROPS) – Meets requirements of ISO 3471.
(3) Falling Object Protective Structure (FOPS) – Meets requirements of ISO 3449.

OPTIONS

2nd auxiliary hydraulics (E19)
Additional front lights and a rear light
AM/FM MP3 stereo radio
Auxiliary hydraulic line on dipperstick
Auxiliary quick couplers (E17)
Beacon
Boom load holding valve
Comfort package (E19)
- Proportional and adjustable

- Proportional and adjustable
 (3 modes) fingertip auxiliary
 hydraulic control
- Proportional fingertip boom swing offset hydraulic control

- Auto shift drive motors
- Superior seat with high back (canopy)
- Deluxe textile suspension seat (cab) Deluxe textile suspension seat (cab) (E17) Demolition package
- Boom, arm, bucket cylinder covers
- HD travel hoses guard Fire extinguisher Hydraulic clamp (E19)

Keyless ignition
Klac and MSO1 couplers
LED lights set (E19)

Long dipperstick with clamp eyes (E19) Long dozer blade Mirrors

Object handling device (safety valves + overload warning device + lifteye)
Performance package (E19)

- Additional counterweight for excellent stability
- High displacement travel motors
 Special applications kit
 TOPS/ROPS cab with heater
 Travel motion alarm
 Two-speed travel (E17)

WORKING RANGE

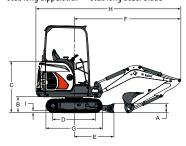
std./long dipperstick* – std./long dozer blade**

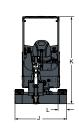
	E17	E19
A	196°	196°
В	3919 mm	4084 mm
B*	-	4257 mm
C	3871 mm	4039 mm
C*	-	4214 mm
D	1526 mm	1542 mm
D*	-	1561 mm
E	220 mm	220 mm
E**	300 mm	300 mm
F	204 mm	204 mm

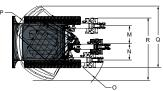
	E17	E19
F**	254 mm	254 mm
G	2405 mm	2564 mm
Н	3371 mm	3573 mm
H*	-	3701 mm
I	2370 mm	2566 mm
*	-	2693 mm
J	1810 mm	1948 mm
J*	-	2115 mm
K	2249 mm	2385 mm
K*	-	2565 mm

DIMENSIONS

std./long dipperstick* — std./long dozer blade**







	E17	E19
A	235 mm	235 mm
В	419 mm	419 mm
C	1340 mm	1340 mm
D	1114 mm	1114 mm
E	1045 mm	1045 mm
E**	1252 mm	1252 mm
F	2666 mm	2832 mm
F*	-	2812 mm
G	1476 mm	1476 mm
Н	3665 mm	3831 mm
H*	-	3812 mm

	E17	E19
I	25 mm	25 mm
J	1360 mm	> 980 mm
K	2299 mm	2299 mm
L	230 mm	230 mm
М	433 mm	433 mm
N	589 mm	589 mm
0	1128 mm	1154 mm
P	1009 mm	1009 mm
Q	1801 mm	1801 mm
R	1645 mm	1645 mm

E17z E20z — SPECIFICATIONS

	E17z	E20z
WEIGHTS		
Operating weight with bucket (ISO 6016)	1749 kg (canopy)	2019 kg (cab)
Transport mass (without attachment)	1632 kg (canopy)	1902 kg (cab)
Weight for cab with heating	81 kg	-
Ground pressure	30.06 kPa	31.1 kPa
ENGINE		
Make / model	Kubota / D722-E4	B-BCZ-7
Fuel / Cooling	Diesel / Liqu	ıid
Number of cylinders	3	
Displacement	719 cm ³	
Maximum power @ 2500 rpm (ISO 14396)	10.2 kW	
Maximum torque (SAE)	43.5 Nm	
PERFORMANCE		
Digging force, standard dipperstick (ISO 6015)	9108 N	10371 N
Digging force, long dipperstick (ISO 6015)	-	9279 N
Digging force, bucket (ISO 6015)	16177 N	20835 N
Drawbar pull	19302 N	
Travel speed, low range	2.7 km/h	2.1 km/h
Travel speed, high range	4.2 km/h	
HYDRAULIC SYSTEM		
Pump type	Dual piston pump wit	h gear pump
Pump capacity	41.3 l/mir	1
Pump 1 capacity at 2500 RPM	11.3 l/mir	1
Pump 2 and 3 capacity at 2500 RPM	15 l/min	
Auxiliary flow	30 l/min	
Auxiliary relief	180.0 bar	
SLEW SYSTEM		
Boom swing, left	80 °	
Boom swing, right	60 °	
Slew rate	10.1 RPM	8.4 RPM
FLUID CAPACITIES		
Cooling system	3.3 l	
Engine lubrication plus oil filter	3.3 l	
Fuel reservoir	19.0	
Hydraulic system	19.0	
ENVIRONMENTAL		
Noise level LpA (EU Directive 2006/42/EC)	81 dB(A)	82 dB(A)
Noise level LWA (EU Directive 2000/14/EC)	93 dB(A)	
Whole body vibration (ISO 2631–1)	0.14 ms ⁻²	0.11 ms ⁻²
Hand-arm vibration (ISO 5349—1)	0.49 ms ⁻²	0.38 ms ⁻²

STANDARD FEATURES

230 mm rubber track 980 mm dozer blade with two 190 mm blade extensions Auxiliary quick couplers (E20z) Battery disconnect switch Control console locks Counterweight Cupholders Double acting auxiliary hydraulics

Engine with auto shutdown Foldable and ergonomic pedals Full fuel warning alarm Grease gun holder

Hydraulic and travel control lockouts Hydraulic joystick controls Hydraulically retractable undercarriage

from 1360 to 980 mm

Retractable seat belt TOPS/ROPS/FOPS* canopy Two-speed travel Upper structure four point tie down Warranty: 24 months or 2000 hours (whichever occurs first) Water separator Work light

* (1) Tip Over Protective Structure (TOPS) – Meets requirements of ISO 12117. (2) Roll Over Protective Structure (ROPS) – Meets requirements of ISO 3471. (3) Falling Object Protective Structure (FOPS) – Meets requirements of ISO 3449.

OPTIONS

2nd auxiliary hydraulics (E20z) Additional front lights and a rear light AM/FM MP3 stereo radio (E20z) Auxiliary hydraulic line on dipperstick Auxiliary quick couplers (E17z) Beacon Boom load holding valve

Comfort package (E20z) - Proportional and adjustable

(3 modes) fingertip auxiliary hydraulic control

- Proportional fingertip boom swing Keyless ignition offset hydraulic control
- Auto shift drive motors
- Superior seat with high back (canopy)
- Deluxe textile suspension seat (cab)

Demolition package

- Boom, arm, bucket cylinder covers
- HD travel hoses guard

Fire extinguisher Hydraulic clamp (E20z) Klac and MS01 couplers

LED lights set (E20z)

Long dipperstick with clamp eyes (E20z) Long dozer blade

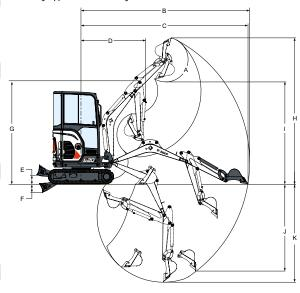
Mirrors

Object handling device (safety valves + overload warning device + lifteye) Special applications kit

TOPS/ROPS cab with heater (E20z) Travel motion alarm

WORKING RANGE

std./long dipperstick* - std./long dozer blade**

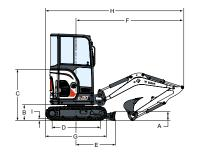


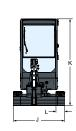
	E17z	E20z
A	196°	196°
В	3971 mm	4134 mm
B*	-	4307 mm
C	3923 mm	4089 mm
C*	-	4264 mm
D	1560 mm	1592 mm
D*	-	1611 mm
E	220 mm	220 mm
E**	300 mm	300 mm
F	204 mm	204 mm

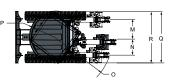
	E17z	E20z		
F**	254 mm	254 mm		
G	2406 mm	2564 mm		
Н	3378 mm	3573 mm		
H*	-	3701 mm		
I	2369 mm	69 mm 2566 mm		
*	-	2693 mm		
J	1810 mm	1948 mm		
J*	-	2115 mm		
K	2249 mm	2385 mm		
K*	-	2565 mm		

DIMENSIONS

std./long dipperstick* - std./long dozer blade**







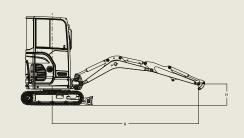
	E17z	E20z
A	235 mm	235 mm
В	419 mm	419 mm
C	1138 mm	1138 mm
D	1114 mm	1258 mm
E	1045 mm	1045 mm
E**	-	1252 mm
F	2715 mm	2882 mm
F*	-	2862 mm
G	1476 mm	1620 mm
Н	3450 mm	3688 mm
H*	-	3669 mm

	E17z	E20z
ī	25 mm	25 mm
J	980 mm	1360 mm > 980 mm
J**	1360 mm	-
K	2297 mm	2297 mm
L	230 mm	230 mm
М	450 mm	476 mm
N	638 mm	638 mm
0	1190 mm	1190 mm
P	690 mm	690 mm
Q	1532 mm	1532 mm
R	1370 mm	1370 mm

E17 E17z E19 E20z — LIFTING CAPACITIES

Picking up and placing heavy items is easy with all 4 models.

E20z stability is comparable to that of best-in-class conventional machines on the market. E19 stability can be boosted to class-leading stability by adding internal counterweights. In addition, these machines now come with an optional certified 'object handling device', which consists of: boom load holding valve, dipper stick load holding valve, hooking device and overload warning device.



	RATE	D LIFT CAPACITY BLADE DO		RATED LIFT CAPACITY - OVER BLADE BLADE UP			RATED LIFT CAPACITY - OVER SIDE BLADE UP			RATED LIFT CAPACITY - OVER SIDE BLADE UP - RETRACTED							
E17 - RATI	E17 - RATED LIFT CAPACITY (canopy, long blade)																
LIFT POINT	LIFT RA	DIUS [R]	LIFT	LIFT RA	DIUS [R] LIFT		LIFT RADIUS [R] LIFT	LIFT	[R] LIFT		LIFT RADIUS [R] LIFT		LIFT RADIUS [R]		LIFT RADIUS [R]		LIFT @ max radius [R]
HEIGHT [H]	2000 mm	3000 mm	@ max radius [R]	2000 mm	3000 mm	@ max radius [R]	2000 mm	3000 mm	@ max radius [R]	2000 mm	3000 mm						
2000 mm			*336 kg @ 2960 mm			258 kg @ 2960 mm			305 kg @ 2960 mm			180 kg @ 2960 mm					
1000 mm	*448 kg	*352 kg	*331 kg @ 3338 mm	*448 kg	246 kg	210 kg @ 3338 mm	*448 kg	289 kg	246 kg @ 3338 mm	313 kg	170 kg	143 kg @ 3338 mm					
Ground	*693 kg	*373 kg	*305 kg @ 3310 mm	409 kg	236 kg	206 kg @ 3310 mm	485 kg	276 kg	241 kg @ 3310 mm	276 kg	161 kg	136 kg @ 3310 mm					
-1000 mm	*566 kg		*309 kg @ 2875 mm	416 kg		247 kg @ 2875 mm	485 kg		287 kg @ 2875 mm	270 kg		168 kg @ 2875 mm					

E17 - RAT	E17 - RATED LIFT CAPACITY (canopy, pin-on, long blade, standard dipperstick, cylinder covers)											
LIFT POINT	LIFT RADIUS [R]		LIFT	LIFT RA	DIUS [R]	DIUS [R] LIFT		DIUS [R]	LIFT	LIFT RA	DIUS [R]	LIFT
HEIGHT [H]	2000 mm	3000 mm	@ max radius [R]	2000 mm	3000 mm	@ max radius [R]	2000 mm	3000 mm	@ max radius [R]	2000 mm	3000 mm	@ max radius [R]
2000 mm			*336 kg @ 2960 mm			246 kg @ 2960 mm			292 kg @ 2960 mm			167 kg @ 2960 mm
1000 mm	*448 kg	*352 kg	*331 kg @ 3338 mm	*448 kg	233 kg	196 kg @ 3338 mm	*448 kg	276 kg	232 kg @ 3338 mm	298 kg	156 kg	128 kg @ 3338 mm
Ground	*693 kg	*373 kg	*305 kg @ 3310 mm	387 kg	220 kg	191 kg @ 3310 mm	462 kg	260 kg	225 kg @ 3310 mm	253 kg	143 kg	120 kg @ 3310 mm
-1000 mm	*566 kg		*309 kg @ 2875 mm	391 kg		229 kg @ 2875 mm	461 kg		268 kg @ 2875 mm	245 kg		149 kg @ 2875 mm

E17z - RATED LIFT CAPACITY (canopy, standard blade)												
LIFT POINT HEIGHT [H]	LIFT RADIUS [R]		LIFT	LIFT RADIUS [R]		LIFT	LIFT RADIUS [R]		LIFT	LIFT RADIUS [R]		LIFT
	2000 mm	3000 mm	@ max radius [R]	2000 mm	3000 mm	@ max radius [R]	2000 mm	3000 mm	@ max radius [R]	2000 mm	3000 mm	@ max radius [R]
2000 mm			*344 kg @ 3000 mm			233 kg @ 3000 mm			263 kg @ 3000 mm			153 kg @ 3000 mm
1000 mm	*438 kg	*369 kg	*337 kg @ 3380 mm	425 kg	229 kg	190 kg @ 3380 mm	*438 kg	264 kg	218 kg @ 3380 mm	275 kg	150 kg	124 kg @ 3380 mm
Ground	*742 kg	*398 kg	*320 kg @ 3350 mm	380 kg	214 kg	182 kg @ 3350 mm	431 kg	251 kg	210 kg @ 3350 mm	264 kg	143 kg	116 kg @ 3350 mm
-1000 mm	*609 kg		*306 kg @ 2940 mm	363 kg		215 kg @ 2940 mm	425 kg		249 kg @ 2940 mm	232 kg		141 kg @ 2940 mm

E19 - RATED LIFT CAPACITY (canopy, pin-on, long blade, long dipperstick, additional counterweight)												
LIFT POINT HEIGHT [H]	LIFT RADIUS [R]		LIFT	LIFT RADIUS [R]		LIFT	LIFT RADIUS [R]		LIFT	LIFT RADIUS [R]		LIFT
	2000 mm	3000 mm	@ max radius [R]	2000 mm	3000 mm	@ max radius [R]	2000 mm	3000 mm	@ max radius [R]	2000 mm	3000 mm	@ max radius [R]
2000 mm		*341 kg	*380 kg @ 3372 mm		*341 kg	249 kg @ 3372 mm		*341 kg	295 kg @ 3372 mm		217 kg	178 kg @ 3372 mm
1000 mm	*496 kg	*412 kg	*372 kg @ 3708 mm	*496 kg	282 kg	208 kg @ 3708 mm	*496 kg	334 kg	244 kg @ 3708 mm	373 kg	208 kg	147 kg @ 3708 mm
Ground	*855 kg	*466 kg	*364 kg @ 3691 mm	475 kg	267 kg	203 kg @ 3691 mm	540 kg	317 kg	240 kg @ 3691 mm	323 kg	193 kg	146 kg @ 3691 mm
-1000 mm	*735 kg	*406 kg	*351 kg @ 3315 mm	444 ka	261 kg	230 kg @ 3315 mm	521 kg	298 kg	275 kg @ 3315 mm	324 kg	186 kg	166 kg @ 3315 mm

E19 - RATED LIFT CAPACITY (canopy, pin-on, long blade, long dipperstick, additional counterweight, cylinder covers)													
LIFT POINT HEIGHT [H]	LIFT RADIUS [R]		LIFT	LIFT RADIUS [R]		LIFT	LIFT RADIUS [R]		LIFT	LIFT RADIUS [R]		LIFT	
	2000 mm	3000 mm	@ max radius [R]	2000 mm	3000 mm	@ max radius [R]	2000 mm	3000 mm	@ max radius [R]	2000 mm	3000 mm	@ max radius [R]	
2000 mm		*341 kg	*380 kg @ 3372 mm		284 kg	237 kg @ 3372 mm		328 kg	283 kg @ 3372 mm		205 kg	165 kg @ 3372 mm	
1000 mm	*496 kg	*412 kg	*372 kg @ 3708 mm	*496kg	269 kg	194 kg @ 3708 mm	*496 kg	320 kg	231 kg @ 3708 mm	356 kg	193 kg	133 kg @ 3708 mm	
Ground	*855 kg	*466 kg	*364 kg @ 3691 mm	454 kg	251 kg	188 kg @ 3691 mm	516 kg	301 kg	224 kg @ 3691 mm	299 kg	175 kg	130 kg @ 3691 mm	
-1000 mm	*735 kg	*409 kg	*351 kg @ 3315 mm	418 kg	243 kg	213 kg @ 3315 mm	495 kg	280 kg	258 kg @ 3315 mm	297 kg	166 kg	148 kg @ 3315 mm	

E20z - RATED LIFT CAPACITY (canopy, pin-on, long blade, long dipperstick)												
LIFT POINT	LIFT POINT LIFT RA		LIFT	LIFT LIFT RADIUS [R]		LIFT	LIFT RADIUS [R]		LIFT	LIFT RADIUS [R]		LIFT
HEIGHT [H]	2000 mm	3000 mm	@ max radius [R]	2000 mm	3000 mm	@ max radius [R]	2000 mm	3000 mm	@ max radius [R]	2000 mm	3000 mm	@ max radius [R]
2000 mm		*341 kg	*380 kg @ 3422 mm		*341 kg	*262 kg @ 3422 mm		*341 kg	260 kg @ 3422 mm		192 kg	154 kg @ 3422 mm
1000 mm	*532 kg	*423 kg	*372 kg @ 3758 mm	*532 kg	308 kg	*222 kg @ 3758 mm	*532 kg	302 kg	219 kg @ 3758 mm	328 kg	176 kg	125 kg @ 3758 mm
Ground	*952 kg	*498 kg	*364 kg @ 3741 mm	528 kg	300 kg	*219 kg @ 3741 mm	511 kg	292 kg	216 kg @ 3741 mm	283 kg	167 kg	123 kg @ 3741 mm
-1000 mm	*835 ka	*453 kg	*351 kg @ 3365 mm	552 kg	302 kg	*251 kg @ 3365 mm	522 kg	299 kg	250 kg @ 3365 mm	293 ka	174 kg	143 kg @ 3365 mm

E20z - RATED LIFT CAPACITY (canopy, pin-on, long blade, long dipperstick, cylinder covers)												
LIFT POINT	LIFT RADIUS [R]		LIFT	LIFT RADIUS [R]		LIFT	LIFT RADIUS [R]		LIFT	LIFT RADIUS [R]		LIFT
HEIGHT [H]	2000 mm	3000 mm	@ max radius [R]	2000 mm	3000 mm	@ max radius [R]	2000 mm	3000 mm	@ max radius [R]	2000 mm	3000 mm	@ max radius [R]
2000 mm		*341 kg	*380 kg @ 3422 mm		300 kg	250 kg @ 3422 mm		294 kg	248 kg @ 3422 mm		179 kg	141 kg @ 3422 mm
1000 mm	*532 kg	*423 kg	*372 kg @ 3758 mm	*532 kg	294 kg	208 kg @ 3758 mm	*532 kg	288 kg	205 kg @ 3758 mm	311 kg	161 kg	111 kg @ 3758 mm
Ground	*952 kg	*498 kg	*364 kg @ 3741 mm	504 kg	284 kg	204 kg @ 3741 mm	487 kg	275 kg	201 kg @ 3741 mm	259 kg	149 kg	107 kg @ 3741 mm
-1000 mm	*835 kg	*453 kg	*351 kg @ 3365 mm	526 kg	284 kg	235 kg @ 3365 mm	496 kg	281 kg	233 kg @ 3365 mm	266 kg	154 kg	125 kg @ 3365 mm



Bobcat is a Doosan Company.

Doosan is a global leader in construction equipment, power & water solutions, engines, and engineering proudly serving customers and communities for more than a century. [Bobcat and the Bobcat logo are registered trademarks of Bobcat Company in the United States and various other countries.

©2019 Bobcat Company, All Rights Reserved.

* Rated hydraulic lift capacity
The lifting capacities are based on ISO 10567 and do not exceed 75 % of the static tilt load of the machine or 87 % of the hydraulic lifting capacity of the machine. The lifting capacities exclude a standard bucket






BE OM EN OFFERT

Klicka bara på **knappen** eller skanna **QR-koden** nedan för åtkomst till vårt offertformulär.

Vi kontaktar dig så snart som möjligt. Tack!



BEGÄR OFFERT